THE SCHOOL DISTRICT OF OSCEOLA COUNTY, FLORIDA

817 Bill Beck Boulevard • Kissimmee • Florida 34744-4492 Phone: 407-870-4600 • Fax: 407-870-4010 • www.osceolaschools.net

SCHOOL BOARD MEMBERS

District 1 – Teresa "Terry" Castillo – Chair 407-577-5022

District 2 – Julius Melendez 321-442-2862

District 3 – Jon Arguello

407-433-9082

District 4 – Heather Kahoun

689-241-7822

District 5 – Erika Booth – Vice Chair

321-442-1341



Superintendent of SchoolsDr. Mark Shanoff

Agenda

Business Advisory Board Meeting

Bill Collins Conference Room 817 Bill Beck Blvd Kissimmee, FL 34744

Wednesday, October 25, 2023 7:30 A.M.

- 1. Approve Minutes of September 27, 2023
- 2. Review Impact Fee & Sales Tax Report
- 3. Budget Update
- 4. Facilities Update
- 5. Next regular meeting: December 6, 2023

Members Present: Mel Welch, Robert Bass, Richard Brown, Olga Sanchez de Fuentes, Greg Filak, Shawn Hindle,

and Clyde Wells

Others/Guests: Board Member Kahoun, Sarah Graber, Dave Sharma, Rhoda Blake Maribel Vallellanes, and Luz

Skerrett

Location: Bill Collins Conference Room

Mr. Welch called the meeting to order.

Minutes

The minutes from the July 26, 2023, meeting were approved with all ayes.

• Impact Fee and Sales Tax Reports

Staff reviewed the Impact Fee & Sales Tax Reports for the period ending July 31, 2023.

Budget

Mr. Welch congratulated the District's Finance Department on receiving awards in recognition of Outstanding Financial Reporting And Transparency. Ms. Sarah Graber expressed gratitude to Mr. Welch and the Board.

Sarah mentioned that the School District's projected student enrollment increase for this year of over 4% was not met. She stated that student enrollment in traditional schools is significantly lower than projected. Sarah stated that this will result in a \$10M funding reduction to this year's budget and that district staff have already begun adjusting allocation and discretionary budgets accordingly.

The Board had discussion on the likely causes for this year's student enrollment decline.

Ms. Graber mentioned that the school district is in the process of issuing sales tax bonds to proceed with scheduled comprehensive renovations and transportation facilities. Sarah updated the Board on the Superintendent's Meet and Greet events and stated that the District has received positive feedback from the community.

Facilities Update & Planning Department

Mr. Sharma presented a Facilities Update on Projects in Planning, Projects in Design, and Projects in Construction.

Several pictures were presented on the progress at:

- Administrative Complex Drive-in Freezers
- Celebration High School Classroom Renovations
- Cypress Elementary School HVAC Retrofit
- Gateway High School Comprehensive Renovation

- Island Village Elementary New Construction
- K-8 School "BB" (Knightsbridge) New Construction
- K-8 School "CC" (Sunbridge) New Construction
- NeoCity Academy Phase 2 New Construction
- Neptune Elementary School Additional Car Queuing Line
- Poinciana High School Modify Drop Off Area
- Central Avenue Elementary School Classroom Renovations
- Hickory Tree Elementary School Secured Lobbies
- St. Cloud High School Classroom Building Addition
- St. Cloud High School Synthetic Turf Stadium Field
- Transportation East New Construction Groundbreaking

BAB Meeting Dates

The Business Advisory Board has agreed to meet the 4th Wednesday of every month. The next meeting will be held on Wednesday, October 25, 2023, @ 7:30 a.m. in the Bill Collins Conference Room.

The Board decided to cancel the November meeting due to the Thanksgiving holiday. The meeting in December is rescheduled and will be held on Wednesday, December 6, 2023, @ 7:30 a.m. in the Bill Collins Conference Room.

SDOC Business Advisory Board Impact Fee Revenue For the period ending 8/31/2023

	Fiscal Year											
	2019 - 20	20	2020 - 20	21	2021 - 20	22	2022 - 20	23	2023 - 20	2023 - 2024		
MONTH	Revenue	Units	Revenue	Units	Revenue	Units	Revenue	Units	Revenue	Units		
July	\$ 10,863,004	1,123	\$ 6,324,659	675	\$ 7,867,108	1,084	\$ 5,415,807	528	\$ 9,238,121	843		
August	5,697,497	628	6,155,126	586	14,050,633	1,461	9,012,245	854	7,340,473	-		
September	7,885,645	797	5,030,351	541	7,078,583	638	4,335,991	413				
October	6,923,523	731	7,071,236	887	14,931,045	1,357	5,300,219	546				
November	5,858,840	584	4,633,389	492	5,234,658	498	4,647,570	453				
December	5,076,853	560	5,074,262	563	5,604,214	522	6,772,930	602				
January	4,668,053	547	3,681,511	398	7,663,602	749	5,414,026	502				
February	4,722,382	458	5,068,058	548	5,186,827	625	9,659,271	971				
March	7,787,661	837	9,076,345	858	14,706,633	1,385	13,368,299	1,228				
April	7,099,622	633	9,651,165	1,152	13,532,094	1,491	9,115,326	811				
May	3,627,116	378	11,320,247	1,065	9,256,530	636	10,021,126	899				
June**	4,177,704	481	10,042,573	958	5,840,977	544	15,119,365	1,338				
TOTAL	\$ 74,387,899	7,757	\$ 83,128,923	8,723	\$ 110,952,905	10,990	\$ 98,182,176	9,145	\$ 16,578,594	843		

¹⁾ Osceola County reported collections but has not provided report

Number of Units Detail								
		Osceola	City of	City of St				
Type of dwelling	Total Units	County	Kissimmee	Cloud				
Single Family	32		11	21				
Single Family-S/T rental	0		0	0				
Single Family-Credits	0		0	0				
Townhomes	64		28	36				
Townhomes-S/T rental	0		0	0				
Condominiums	0		0	0				
Multifamily	10		10	0				
Mobile Homes	0		0	0				
Total	106	-	49	57				

Budget	
Forecasted Revenue	\$ 85,000,000

Fund Balance		
Actual Fund Balance	\$	316,502,759
Budgeted Fund Balance	Ś	47.458.320

SDOC Business Advisory Board Impact Fee Expenditures For the period ending 8/31/2023

		Fisca	l Year		
PROJECT NAME	2019 - 2020	2020 - 2021	2021 - 2022	2022 - 2023	2023 - 2024
Buses	822,176	113,116		2,001,708	
Canoe Creek K-8	1,167,050	14,598,151	4,617,185	24,019	
Harmony Middle School - "Middle School AA"	2,607,661	52,692			
Harmony High School Space Reconfiguration			504,181	1,016,581	
Island Village Elementary "A"	40,856	23,725	1,811,046	29,028,347	465,993
Kindred K-8				473,539	140,412
Knightsbridge "BB"			9,419,755	13,848,540	1,274,355
Land-Nova Road a/k/a Newman property		8,150,000			
Land-Old Hickory Road				106,084	
Land-Sunbridge				193,887	
Narcoossee Middle School Space Reconfiguration				640,730	77,625
NeoCity Academy	2,578,168			5,038,029	124,037
Nova Road "AAA"				513,102	444,254
Poinciana High School Wing Addition	6,023,094	1,656,129	2,100		
Roan Bridge "DD"				739,407	82,446
St Cloud High School Wing Addition			365	2,218,612	1,190,395
Sunbridge K8 "CC"			1,364,646	14,421,929	565,236
Tohopekaliga High School	113,141	9,350			
TOTAL	\$ 13,352,146	\$ 24,603,163	\$ 17,719,278	\$ 70,264,514	\$ 4,364,753

Fiscal Year							
MONTH	2019 - 2020	2020 - 2021	2021 - 2022	2022 - 2023	2023 - 2024		
July	\$ 3,306,679	\$ 2,707,399	\$ 4,233,071	\$ 3,224,214	\$ 3,239,218		
August	2,454,871	1,882,705	3,005,749	3,278,521	3,227,192		
September	2,186,347	1,675,718	2,424,595	2,877,151			
October	2,945,535	2,964,929	3,958,839	4,801,845			
November	2,346,396	1,911,260	2,621,067	3,079,526			
December	2,355,790	1,940,911	2,787,349	3,011,186			
January	3,683,419	3,485,166	5,332,327	5,974,052			
February	2,446,420	1,999,027	2,641,496	3,135,122			
March	2,474,997	2,045,878	2,917,219	3,238,785			
April	2,812,989	4,174,227	5,835,995	6,141,345			
May	1,116,246	2,805,030	3,344,635	3,408,653			
June*	1,461,649	2,731,593	5,106,584	5,156,604			
TOTAL	\$ 29,591,338	\$ 30,323,843	\$ 44,208,926	\$ 47,327,004	\$ 6,466,410		

Budget	
Final Budget: Forecasted Revenue	\$ 44,000,000

Fund Balance	
Actual Fund Balance	\$ 115,670,201
Budgeted Fund Balance	\$ 13,181,799

^{*}Accrual

			Fiscal Year			
Type of Expenditure	2019-2020	2020-2021	2021-2022	2022-2023	2023-2024	
Debt Service	\$ 7,035,848	\$ 7,779,523	\$ 15,090,580	\$ 15,136,099	\$ -	
Comprehensive Renovations						
Denn John Middle School	11,114,867	2,745,381	20,900	7,500		
Gateway High School	388	756,836	3,799,685	50,415,758	6,188,669	
Michigan Avenue Elementary School	1,735,726	1,152,483	-	17,520		
Osceola County School of the Arts				396		
Reedy Creek Elementary School		16,233	10,548	16,235		
St. Cloud Middle School	23,942,794	8,923,615		10,000	2,500	
Subtotal Comprehensive Renovations	\$ 36,793,775	\$ 13,594,548	\$ 3,831,132	\$ 50,467,409	\$ 6,191,169	
Other maintenance & renovation projects						
Carpet Replacements/Flooring						
Adult Learning Center	\$ -	\$ 36,153	\$ -	\$ -	\$ -	
Boggy Creek Elementary School	11,125.00			'		
Celebration K-8 School		127,599.00	167,707.00			
Chestnut Elementary School		188,853.00	110,489.00			
Cypress Elementary School		36,132	220, 103.00			
Deerwood Elementary School	455,336	30,131				
Discovery Intermediate School	54,027					
East Lake Elementary School	42,221					
Flora Ridge Elementary School	12,221			200,579	135,63	
Harmony Community School		220,152	66,664	200,373	133,03	
Highlands Elementary		220,132	00,001	55,879		
Kissimmee Middle School		71,809		33,073		
KOA Elementary	139,245	121,443				
Lakeview Elementary School	133,243	121,443	201,235	106,148		
Liberty High School			201,233	119,747		
Mill Creek Elementary		155,704	158,838	113,747		
Narcoossee Elementary School		237,993	27,668			
Neptune Elementary School		16,107	27,008	197,069		
Parkway Middle School	139,035	10,107		157,005		
Poincina High School	133,033	104,574				
St Cloud Elementary	142	291,195				
Sunrise Elementary School	265,345	43,314				
Westside K-8		43,314		133,968		
Zenith	1,493	31,075		155,908		
Chiller Replacements/BAS:		31,073				
Boggy Creek Elementary School		138,423				
Celebration High School	1,068,923	232,029				
Central Elementary School	19,249	547,169				
Chestnut Elementary School	13,249	547,109		41,970		
Cypress Elementary School	214,067	391		41,570		
Discovery Intermediate School	223,357	391				
Flora Ridge Elementary School	235,421	290,548				
Horizon Middle School	205,514	290,348				
Kissimmee Elementary School	251,506					
·						
Liberty High School	187,192	264.740	C 400			
Narcoossee Middle School oTECH		264,718	6,186	408,040	1,61	

	Fiscal Year					
	Type of Expenditure	2019-2020	2020-2021	2021-2022	2022-2023	2023-2024
59	Partin Settlement Elementary School		492,135			
60	Poinciana Academy of Fine Arts	254,165				
61	Poinciana High School	2,644,442	206,953	900		
62	St. Cloud High School		355,666			
63	Sunrise Elementary School				48,210	
64	Fencing/Gates:					
65	Adult Learning Center		6,285			
67	Canoe Creek K8			1,382		
70	Central Elementary School	557		7,431	5,953	
71	Cypress Elementary School	5,354				
72	Deerwood Elementary School	25,314				
73	Discovery Intermediate School		12,271			
74	East Lake Elementary School	41,773				
75	Flora Ridge Elementary School	29,083		15,922		
78	Harmony High School	23,152				
80	Highlands Elementary	16,449	7,735			
81	Horizon Middle School					
82	Kissimmee Elementary School		24,628		46,424	
83	Kissimmee Middle School		6,911			
84	KOA Elementary			2,269	2,682	
85	Lakeview Elementary School	42,148	12,883			
86	Liberty High School		16,333	5,996		
87	Michigan Avenue Elementary School		2,185			
88	Mill Creek Elementary	23,026	8,350	1,966		
89	Narcoossee Middle School				22,683	
90	Neptune Elementary School		10,504	4,103		
92	Osceola High School				79,972	
93	Parkway Middle School		4,785			
94	PATHS	45,404				
95	Pleasant Hill Elementary School	2,251				
96	Poinciana Elementary School	27,326	16,746			
97	Poinciana High School					
98	Reedy Creek Elementary School	4,003	1,947			
99	Ross E. Jeffries Campus	375				
101	St. Cloud Middle School		1,101			
103	Thacker Avenue Elementary				53,892	
104	Tohopekaliga High School	16,544				
105	Westside K-8	913	4,806			
106	Zenith				32,927	
108	HVAC Repairs/Replacements:					
109	Admin		68	5,398		
111	Celebration K-8 School	4,924				
112	Cypress Elementary School	7,894			1,600,610	908,908
113	Deerwood Elementary School	7,758		77,785		
115	Harmony High School	4,478			82,957	
116	Hickory Tree Elementary School				211,136	8,530
117	Horizon Middle School	152,730	1,891,622	867,237	36,020	
119	Kissimmee Middle School	152,541	1,906,674	868,821	35,945	
120	Lakeview Elementary School			200,947	175,059	

			Fiscal Year					
	Type of Expenditure	2019-2020	2020-2021	2021-2022	2022-2023	2023-2024		
121	Liberty High School	35,347	3,006					
123	Neptune Middle School		11,798	38,998				
124	Osceola High School				3,520			
125	oTECH		35,865	120,219	1,945	46,305		
126	Partin Settlement Elementary School		23,552	144,467	9,930			
127	Pleasant Hill Elementary School			47,264	3,330			
	Ross E. Jeffries Campus	23,822		47,204				
128		23,822	20.074					
129	Ventura Elementary School	<u></u>	38,971					
130	Painting /other projects (lighting, fans, windows, stag							
131	ALCO	10,915						
132	Celebration High School	184,120		40,205				
133	Celebration K-8 School	47,509	38,093	64,347				
134	Central Elementary School		24,483	2,018				
135	Chestnut Elementary School			58,448	3,000			
136	Cypress Elementary School	41,882	89,846	27,147				
137	Deerwood Elementary School	47,301	12,471	18,783				
138	Discovery Intermediate School			365,165	187,306			
139	East Lake Elementary School	40,144	9		,,,,,			
140	Flora Ridge Elementary School	10,211			77,059			
				72,400	77,033			
142	Harmony Community School Harmony High School			13,168				
144	Hickory Tree Elementary School			13,100	14,758	1,771		
145	Highlands Elementary			58,000	112,371	2,7.7.2		
146	Horizon Middle School	41,517	15,693	43				
147	Kissimmee Elementary School	72,387		4,758	706			
148	Kissimmee Middle School		64,550	6,807	10,009			
149	KOA Elementary	35,446	31,806					
150	Lakeview Elementary School			638	86,436			
151	Liberty High School	42.400	52.007	30,021				
152	Mill Creek Elementary	43,198	53,907	FO 1FO				
153 154	Narcoossee Elementary School Narcoossee Middle School	64,586		59,150	72,575	2,100		
157	New Beginnings	04,500		52,000	72,373	2,100		
158	Osceola High School		9,000	52,555				
160	oTECH	19,898			10,348			
161	Parkway Middle School	44,462						
163	Pleasant Hill Elementary School		7,951					
165	Poinciana High School	247,884	1,487,487	26,230	289			
166	Reedy Creek Elementary School							
168	St. Cloud Elementary School	67,113	162.424	3,661				
169	St. Cloud High School Sunrise Elementary School	225	162,424 61,352	22,650				
170 171	Thacker Avenue Elementary	225	01,532			2,848		
172	Ventura Elementary School	60,702			9,613	8,076		
173	Westside K-8	33,: 32			3,323	137,700		
174	Parking Lot/ Bus Loop/ Concrete / Drainage/ Field-Trac	k						
175	ALCO		6,470					
177	Celebration High School		7,899					
178	Central Elementary School	8,429	6,707					
180	Countywide	7,929						
181	Deerwood Elementary School	19,712						
182	Harmony Community School Hickory Tree Elementary School	4,790 4,325						
183								
			105.680					
184 185	Horizon Middle School Lakeview Elementary School	5,540 7,180	105,680					

		Fiscal Year								
	Type of Expenditure	2019-2020		2020-2021	2021-2022	2022-2023	2	023-2024		
186	Liberty High School	14,87	1	387,554		182,150				
188	Narcoossee Elementary School	7,03	5	8,575						
189	Narcoossee Middle School	43	3	10,919						
190	Neptune Elementary School			7,357						
191	Osceola High School	15,61	5							
192	oTECH	1,85	0	10,579						
193	Parkway Middle School			7,914						
195	Reedy Creek Elementary School			7,055						
196	Thacker Avenue Elementary					12,021				
198	Ventura Elementary School					3,786				
199	Westside K-8	9,60	3							
200	Renovations/Playgrounds/Other									
201	Central Elementary School			47,425						
202	Deerwood Elementary School			59,000	40,704					
204	Horizon Middle School	8,02	3	7,380	123,520					
205	Lakeview Elementary School				3,970					
206	Mill Creek Elementary					136,105				
207	Poinciana Elementary					136,323				
208	Poinciana High School			72,754						
209	Reedy Creek Elementary School			25,600						
210	St Cloud Elementary			23,373						
212	Thacker Avenue Elementary				70,660					
213	Roofing/Gutters/Covered walkways:									
214	Boggy Creek Elementary School			4,709		1,112		18,789		
217	Countywide			21,575						
218	Cypress Elementary School			4,918						
220	Discovery Intermediate School	9,08	2	93,272						
223	Kissimmee Elementary School	3,30	0							
224	Narcoossee Middle School	11,42	0	108,896						
225	Neptune Middle School	131,44	9							
227	Poinciana Elementary School	243,01	0							
228	Ross E. Jeffries Campus				136,870	4,734				
229	Special Programs							23,279		
231	St Cloud Elementary	59,59	7							
232	Safety & Security Equipment & software	519,01	7	1,140,922	805,392	1,047,025		69,691		
233	Security Modifications and improvements	89,09	9	1,135,416	296,169	9,464				
234	Technology Infrastructure and equipment	1,263,69	4	911,184	690,167	4,410,062		746,728		
235	Subtotal Other	\$ 10,619,26	3 \$	\$ 14,517,814	\$ 6,243,753	\$ 10,240,514	\$	2,111,966		
	TOTAL	\$ 54,448,88	7 \$	35,891,885	\$ 25,165,465	\$ 75,844,022	\$	8,303,135		

SDOC Business Advisory Board Infrastructure Sales Surtax Revenue (1/4 Cent) For the period ending 8/31/2023

			Fiscal Year			
MONTH	2019 - 2020	2020 - 2021	2021 - 2022	2022 - 2023	2023 - 2024	
July	\$ 1,653,542	\$ 1,353,919	\$ 2,120,111	\$ 1,612,100	\$ 1,621,327	
August	1,229,646	940,105	1,503,529	1,639,932	1,613,946	
September	1,094,544	838,579	1,212,424	1,438,628		
October	1,473,660	1,482,953	1,979,577	2,401,219		
November	1,173,745	954,858	1,311,662	1,539,828		
December	1,179,052	971,622	1,395,830 1,505,54			
January	1,842,450	1,742,835	2,667,069	2,987,051		
February	1,224,039	1,000,240	1,321,925	1,567,638		
March	1,237,741	1,023,877	1,458,896	1,620,889		
April	1,406,608	2,085,479	2,921,910	3,070,782		
May	558,604	1,405,131	1,679,869	1,704,516		
June*	731,997	1,365,888	2,553,311	2,579,397		
TOTAL	\$ 14,805,628	\$ 15,165,486	\$ 22,126,113	\$ 23,667,527	\$ 3,235,273	

Budget	
Final Budget: Forecasted Revenue	\$ 22,000,000

Fund Balance	
Actual Fund Balance	\$ 52,581,522
Budgeted Fund Balance	\$ 45,952,247

^{*}Accrual

SDOC Business Advisory Board Infrastructure Sales Surtax Expenditures (1/4 Cent) For the period ending 8/31/2023

	Fiscal Year									
Type of Expenditure	2019-2020		2020-2021		2021-2022		2022-2023		2023-2024	
Debt Service	\$	6,561,298	\$	6,568,081	\$	6,576,731	\$	6,590,001	\$	-
Other:										
Athletic Facilities	\$	4,060	\$	-	\$	-	\$	-	\$	-
Buildings - Transportation East						61,606		1,036,592		99,527
Buildings - Transportation West						354		580,566		31,369
Buses								4,500,000		
Fuel Systems						269,981				
Narcoossee Elementary Bus Loop								7,945		11,917
Neptune Elementary Traffic Solution								976,849		10,504
Neptune Middle Bus Loop								24,838		5,476
Remodeling		2,463								
Renovations - Canoe Creek		5,464,569		6,922,315		3,575,898		126,055		1,780
SCHS Synthetic Turf Stadium								91,394		145,858
Student Computers		118,972								
Site improvements						123,530				
Technology		7,001								
White Fleet		879,502		83,748		305,146		506,130		
Subtotal Other:	\$	6,476,567	\$	7,006,063	\$	4,336,515	\$	7,850,369	\$	306,431
TOTAL	\$	13,037,865	\$	13,574,144	\$	10,913,246	\$	14,440,370	\$	306,431

Facilities Update

Business Advisory Board October 25, 2023



Agenda

- 1. Facilities Program Update
- 2. Map Project Locations
- 3. Celebration High School Building Automation VAV Replacement
- 4. Gateway High School Comprehensive Renovation
- 5. K-8 School "BB" New Construction
- 6. K-8 School "CC" New Construction
- 7. NeoCity Academy Phase 2 New Construction
- 8. Poinciana High School Modify Drop Off Area
- 9. Secured Lobbies
- 10. St. Cloud High School Classroom Building Addition
- 11. St. Cloud High School Synthetic Turf Stadium Field

Facilities Program Update

•	Current Program	\$954,789,953
•	Projects in Construction	<u>\$408,411,664</u>
•	Projects in Design	\$403,253,054
•	Projects in Planning	\$143,125,235
•	Projects in Pre-Planning	\$0

Projects in Planning

<u>Budget</u>	Proposed Opening
\$59,927,402	27/28
\$57,424,640	26/27
\$10,000,000	TBD
\$5,000,000	TBD
\$4,000,000	26/27
\$2,500,000	TBD
\$2,145,693	TBD
\$859,763	TBD
\$750,000	TBD
\$517,737	TBD
\$143,125,235	
	\$59,927,402 \$57,424,640 \$10,000,000 \$5,000,000 \$4,000,000 \$2,500,000 \$2,145,693 \$859,763 \$750,000 \$517,737

Projects In Design

Project

Project	Budget	Construction NTP
HS "AAA" New Construction	\$184,048,359	05/24/2024
Kindred K8 School "AA"	\$74,664,024	11/27/2023
K8 "DD" Roan Bridge	\$73,495,989	11/01/2023
Transportation West	\$58,697,562	12/14/2023
NPMS Rear Bus Loop	\$2,128,655	12/14/2023
KMES Kitchen and Serving Line	\$1,900,000	10/31/2023
TKHS Athletic Fields	\$1,638,336	TBD
VNES Chillers Replacement	\$1,148,104	12/05/2023
BELA HVAC upgrades/Replacement	\$928,181	TBD
*Misc. Projects	\$ 4,603,844	
TOTAL	\$ 403,253,054	

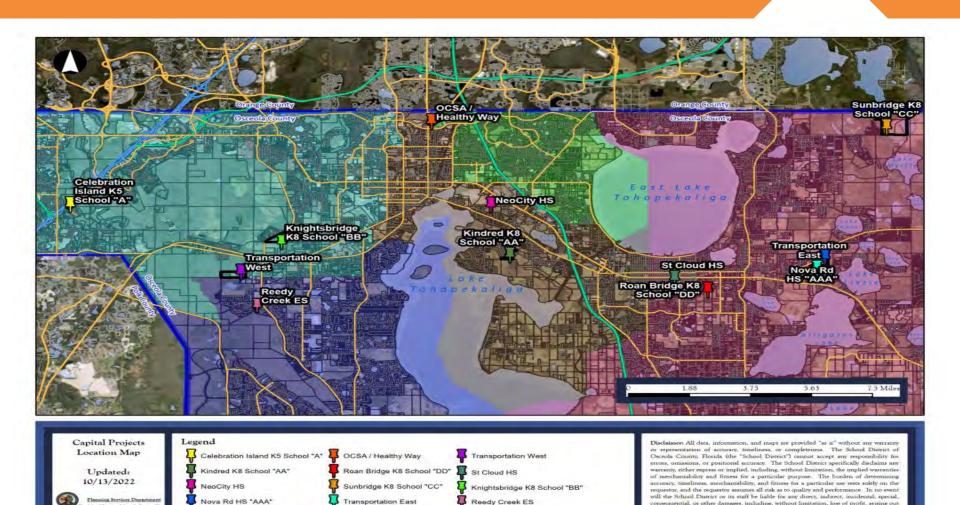
Rudget

Construction NTP

Projects in Construction

<u>Project</u>	<u>Budget</u>	Substantial Completion
GWHS Comprehensive Renovation	\$103,444,555	07/01/2024
K8 School "BB" West Kissimmee	\$75,432,006	05/15/2024
K8 School "CC" East Narcoossee	\$67,635,354	06/28/2024
Transportation East	\$44,435,947	10/31/2024
IVES New Construction	\$37,837,137	06/22/2023
NeoCity Academy Phase 2	\$37,348,885	06/20/2024
SCHS Classroom Bldg. Addition	\$14,177,924	05/012024
CYES HVAC Retrofit	\$ 6,893,373	02/23/2024
WK8S Kitchen & Serving Line Renovation	\$3,222,830	08/08/2023
HRHS Central Energy Plant Retrofit	\$3,214,467	08/01/2024
PNHS Modify Drop-Off Area	\$2,924,918	09/27/2023
SCHS Synthetic Turf Stadium Field	\$2,397,304	11/22/2023
CAES Kitchen	\$1,900,000	08/01/2024
Secured Lobby (9 Locations)	\$1,499,906	11/05/2023
*Misc. Projects	\$ 6,047,058	
TOTAL	\$ 408,411,667	
IOIAL	φ 400,4 11,007	

Map - Project Locations



Reedy Creek ES

Transportation East

onsequential, or other damages, including, without limitation, loss of profit, arising our

Celebration High School

Building Automation VAV Replacement



Gateway High School

Comprehensive Renovation









Gateway High School

Comprehensive Renovation



Gateway High School

Comprehensive Renovation



K8 – BB (Knightsbridge)







K8 – BB (Knightsbridge)



K8 – CC (Sunbridge)

New Construction






Image # 85 Date 10.10.2023

K8 – CC (Sunbridge)






NeoCity Academy Phase 2






NeoCity Academy Phase 2






Poinciana High School

Modify Drop Off Area



Central Avenue Elementary

Secured Lobbies




Hickory Tree Elementary


Secured Lobbies



St. Cloud High School


Classroom Building Addition






St. Cloud High School

Classroom Building Addition



St. Cloud High School

Synthetic Turf Stadium Field



Every Child, Every Chance, Every Day!



Superintendent's Comments and Discussion